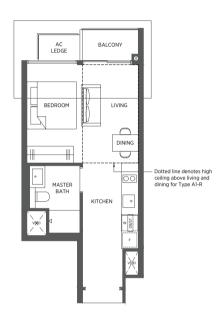
#### TYPE A1-R TYPE A1

39 sq m | 420 sq ft 48 sq m | 517 sq ft

#02-06 to #17-06 #18-06 #02-15 to #17-15 #18-15 #02-20 to #17-20\* #18-20\* #02-53 to #17-53\* #18-53\* #02-66 to #17-66 #18-66 #02-75 to #17-75 #18-75

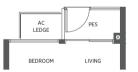
Incl. of 9 sq m | 97 sq ft of



## TYPE A1-P

39 sq m | 420 sq ft

#01-06 #01-15 #01-20\* #01-53\* #01-66 #01-75



#### TYPE A2 TYPE A2-R

42 sq m | 452 sq ft 51 sq m | 549 sq ft

#02-05 to #17-05 #02-14 to #17-14 #18-05 #18-14 #02-21 to #17-21\* #18-21\* #02-54 to #17-54\* #18-54\* #02-65 to #17-65 #18-65 #02-74 to #17-74 #18-74

Incl. of 9 sq m | 97 sq ft of void area (high ceiling) above living & dining



## TYPE A2-P

#01-74

42 sq m   452 sq ft		
#01-05 #01-14	PES	AC LEDGE
#01-21*		MASTER
#01-54*	LIVING	BEDROOM
#01-65	_	



Area includes a/c ledge, balcony and void area (high ceiling). The plans are subject to change as may be required or approved by the relevant authorities. Areas are approximate measurements only and are subject to final survey. Plans are not drawn to scale and do not form part of the contract.

# 1-Bedroom + Study

#### **TYPE AD1 TYPE AD1-R**

48 sq m | 517 sq ft 57 sq m | 614 sq ft

#02-52 to #17-52\* #18-52\* #02-67 to #17-67 #18-67 #02-76 to #17-76 #18-76

Incl. of 9 sq m | 97 sq ft of void area (high ceiling) above living & dining

#### TYPE AD2 TYPE AD2-R

49 sq m | 527 sq ft 58 sq m | 624 sq ft

#02-07 to #17-07 #18-07 #02-16 to #17-16 #18-16 #02-19 to #17-19\* #18-19\*

Incl. of 9 sq m | 97 sq ft of void area (high ceiling) above living & dining



## **TYPE AD1-P**

48 sq m | 517 sq ft

#01-52\* #01-67 #01-76





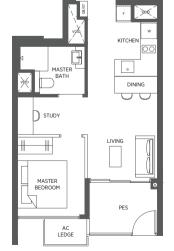
# **TYPE AD3-P**

49 sq m | 527 sq ft

#01-10 #01-25\* #01-28

#01-01

#01-36 #01-44 #01-58\* #01-61



\* Denotes mirror image

Area includes a/c ledge, balcony and void area (high ceiling). The plans are subject to change as may be required or approved by the relevant authorities. Areas are approximate measurements only and are subject to final survey. Plans are not drawn to scale and do not form part of the contract.

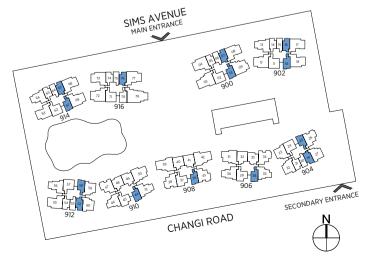


## **TYPE AD2-P**

49 sq m | 527 sq ft

#01-07 #01-16





<sup>\*</sup> Denotes mirror image

#### TYPE B1 TYPE B1-R

65 sq m | 700 sq ft 54 sq m | 581 sq ft

#02-33 to #17-33 #18-33

Incl. of 11 sq m | 118 sq ft of void area (high ceiling) above living & dining



## TYPE B1-P

58 sq m | 624 sq ft #01-33



#### TYPE B2 TYPE B2-R

56 sq m | 603 sq ft 64 sq m | 689 sq ft

#02-32 to #17-32 #18-32

Incl. of 8 sq m | 86 sq ft of void area (high ceiling) above living & dining

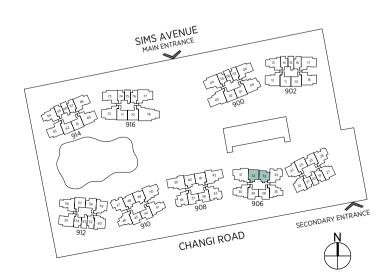


## TYPE B2-P

61 sq m | 657 sq ft

#01-32





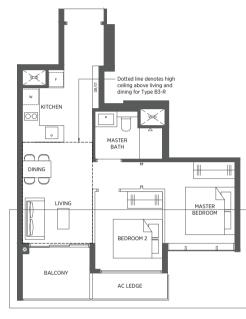
# 2-Bedroom

#### TYPE B3-R TYPE B3

59 sq m | 635 sq ft 70 sq m | 753 sq ft

#02-28 to #17-28\* #02-29 to #17-29 #18-28\* #18-29 #02-36 to #17-36\* #18-36\* #02-37 to #17-37 #18-37 #02-44 to #17-44\* #18-44\* #02-45 to #17-45 #18-45

Incl. of 11 sq m | 118 sq ft of void area (high ceiling) above living & dining



## TYPE B3-P

59 sq m | 635 sq ft

#01-29 #01-37 #01-45



#### TYPE B4

TYPE B4-R

#### TYPE B4-R1

#18-24

59 sq m | 635 sq ft

#18-25\*

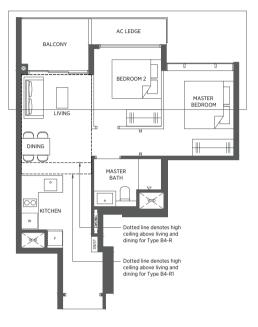
69 sq m | 743 sq ft

#02-24 to #17-24 #02-25 to #17-25\* #18-58\* #02-58 to #17-58\*

Incl. of 11 sq m | 118 sq ft of void area (high ceiling) above living & dining

70 sq m | 753 sq ft

Incl. of 10 sq m | 108 sq ft of void area (high ceiling) above living & dining



## TYPE B4-P

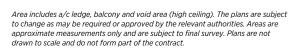
59 sq m | 635 sq ft

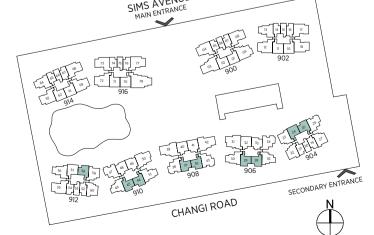
#01-24





Area includes a/c ledge, balcony and void area (high ceiling). The plans are subject to change as may be required or approved by the relevant authorities. Areas are approximate measurements only and are subject to final survey. Plans are not drawn to scale and do not form part of the contract.





# 2-Bedroom (Premium)

#### TYPE BP1 TYPE BP1-R

65 sq m | 700 sq ft 72 sq m | 775 sq ft

#02-40 to #17-40 #02-41 to #17-41\*

#18-40 #18-41\*

Incl. of 7 sq m | 75 sq ft of void area (high ceiling) above living

## TYPE BP2

TYPE BP2-R

80 sq m | 861 sq ft 66 sq m | 710 sq ft

#02-49 to #17-49 #18-49

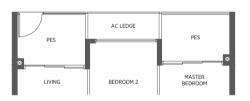
Incl. of 14 sq m | 151 sq ft of void area (high ceiling) above living

# AC LEDGE

## TYPE BP1-P

65 sq m | 700 sq ft

#01-40 #01-41\*

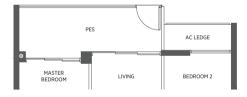


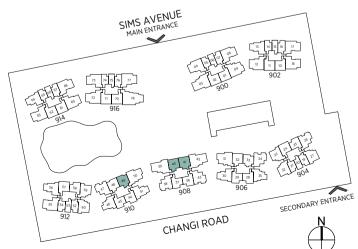


## TYPE BP2-P

66 sq m | 710 sq ft

#01-49





# 2-Bedroom (Premium)

#### TYPE BP3 TYPE BP3-R

80 sq m | 861 sq ft 67 sq m | 721 sq ft

#02-48 to #17-48 #18-48

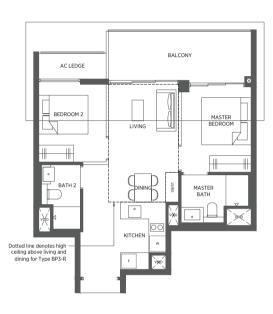
Incl. of 13 sq m | 140 sq ft of void area (high ceiling) above living & dining

#### **TYPE BP4** TYPE BP4-R

68 sq m | 732 sq ft 79 sq m | 850 sq ft

#02-70 to #17-70 #18-70

Incl. of 11 sq m | 118 sq ft of void area (high ceiling) above living & dining



## TYPE BP3-P

67 sq m | 721 sq ft

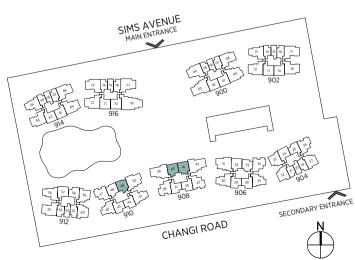
#01-48

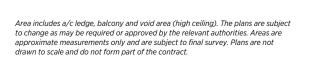


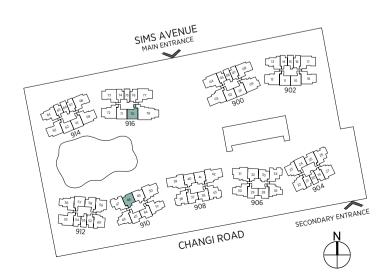




Area includes a/c ledge, balcony and void area (high ceiling). The plans are subject to change as may be required or approved by the relevant authorities. Areas are approximate measurements only and are subject to final survey. Plans are not drawn to scale and do not form part of the contract.





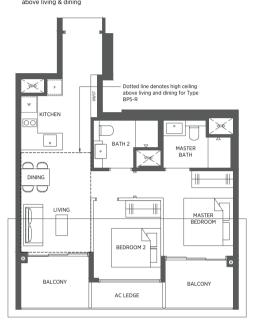


# 2-Bedroom (Premium)

#### TYPE BP5 TYPE BP5-R

80 sq m | 861 sq ft 69 sq m | 743 sq ft

#02-01 to #17-01\* #18-01\* #02-02 to #17-02 #02-10 to #17-10\* #18-02 #18-10\* #02-11 to #17-11 #18-11 #02-57 to #17-57\* #18-57° #02-61 to #17-61\* #18-61\* #02-62 to #17-62 #18-62 #02-71 to #17-71 #18-71

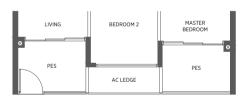


## TYPE BP5-P

69 sq m | 743 sq ft

\* Denotes mirror image

#01-02 #01-11 #01-57\* #01-62



# 2-Bedroom + Study

TYPE BD1 TYPE BD1-R

77 sq m | 829 sq ft 85 sq m | 915 sq ft

#02-35 to #17-35\* #18-35\* #18-46 #02-46 to #17-46

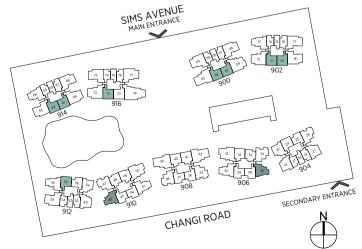
Incl. of 8 sq m | 86 sq ft of void area (high ceiling above living



## TYPE BD1-P

77 sq m | 829 sq ft





# 2-Bedroom + Study

#### TYPE BD2 TYPE BD2-R

95 sq m | 1023 sq ft 78 sq m | 840 sq ft

#02-22 to #17-22\* #18-22\* #03-27 to #17-27 #18-27 #02-60 to #17-60 #18-60

Incl. of 17 sq m | 183 sq ft of void area (high ceiling) above living & dining

#### TYPE BD3 TYPE BD3-R

89 sq m | 958 sq ft 78 sq m | 840 sq ft

#02-23 to #17-23\* #18-23\* #02-59 to #17-59 #18-59

Incl. of 11 sq m | 118 sq ft of void area (high ceiling) above living



## TYPE BD2-P

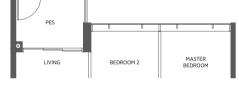
78 sq m | 840 sq ft #01-22\* #01-60



## TYPE BD3-P

78 sq m | 840 sq ft

#01-23\* #01-59

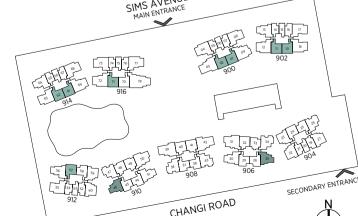


SECONDARY ENTRANCE

CHANGI ROAD



Area includes a/c ledge, balcony and void area (high ceiling). The plans are subject to change as may be required or approved by the relevant authorities. Areas are approximate measurements only and are subject to final survey. Plans are not drawn to scale and do not form part of the contract.



Area includes a/c ledge, balcony and void area (high ceiling). The plans are subject to change as may be required or approved by the relevant authorities. Areas are approximate measurements only and are subject to final survey. Plans are not drawn to scale and do not form part of the contract.

#### TYPE C1-R TYPE C1

100 sq m | 1076 sq ft 84 sq m | 904 sq ft

#02-13 to #17-13 #18-13 #02-64 to #17-64

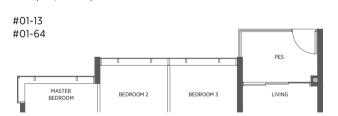
#18-64

Incl. of 16 sq m | 172 sq ft of void area (high ceiling) above living & dining



## TYPE C1-P

84 sq m | 904 sq ft



#### TYPE C2 TYPE C2-R

94 sq m | 1012 sq ft 85 sq m | 915 sq ft

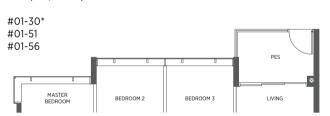
#02-30 to #17-30\* #18-30\* #02-51 to #17-51 #18-51 #02-56 to #17-56 #18-56

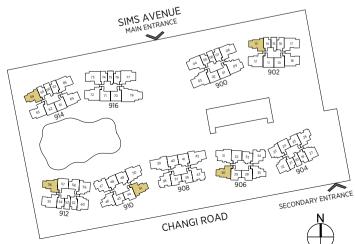
Incl. of 9 sq m | 97 sq ft of void area (high ceiling) above living



## TYPE C2-P

85 sq m | 915 sq ft





# TYPE C3

3-Bedroom

#### TYPE C3-R

## TYPE C3-R1

98 sq m | 1055 sq ft 103 sq m | 1109 sq ft 86 sq m | 926 sq ft

#03-26 to #17-26\* #18-26\* #02-34 to #17-34\* #18-38\* #02-38 to #17-38\* #18-43

#02-43 to #17-43 Incl. of 12 sq m | 129 sq ft of void area (high ceiling) above living #02-47 to #17-47

#18-34\* #18-47

Incl. of 17 sq m | 183 sq ft of void area (high ceiling) above living & dining

# 3-Bedroom + Study

#### TYPE CU1-R TYPE CU1

89 sq m | 958 sq ft 104 sq m | 1119 sq ft

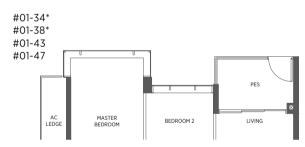
#02-08 to #17-08 #18-08 #02-17 to #17-17 #18-17 #02-55 to #17-55 #02-68 to #17-68 #18-68 #02-73 to #17-73\* #18-73\*

Incl. of 15 sq m | 161 sq ft of void area (high ceiling) above living & dining



## TYPE C3-P

86 sq m | 926 sq ft

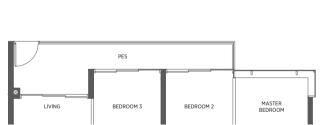




## TYPE CU1-P

95 sq m | 1023 sq ft

#01-08 #01-17 #01-55 #01-68 #01-73\*



CHANGI ROAD

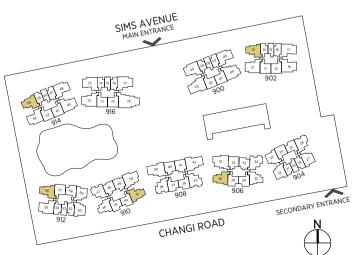
SECONDARY ENTRANCE



Area includes a/c ledge, balcony and void area (high ceiling). The plans are subject to change as may be required or approved by the relevant authorities. Areas are approximate measurements only and are subject to final survey. Plans are not drawn to scale and do not form part of the contract.



Area includes a/c ledge, balcony and void area (high ceiling). The plans are subject to change as may be required or approved by the relevant authorities. Areas are approximate measurements only and are subject to final survey. Plans are not drawn to scale and do not form part of the contract.



# 3-Bedroom + Study

#### TYPE CU2 TYPE CU2-R

#02-18 to #17-18\* # #02-63 to #17-63 #

#18-18\* #18-63

Incl. of 9 sq m | 97 sq ft of void area (high ceiling) above living

# 3-Bedroom (Premium)

#### TYPE CP1 TYPE CP1-R

#02-04 to #17-04\* #18-04\* #02-77 to #17-77 #18-77

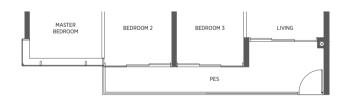
> Incl. of 17 sq m | 183 sq ft of void area (high ceiling) above living & dining



## TYPE CU2-P

96 sq m | 1033 sq ft

#01-18\* #01-63



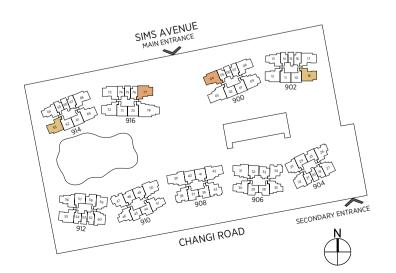


## TYPE CP1-P

98 sq m | 1055 sq ft

#01-04\* #01-77





# 3-Bedroom (Premium)

#### TYPE CP2 TYPE CP2-R

#02-12 to #17-12\* #18-12\* #02-69 to #17-69 #18-69 #02-72 to #17-72\* #18-72\*

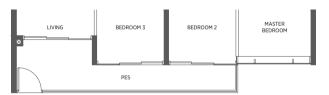
> Incl. of 11 sq m | 118 sq ft of void area (high ceiling) above living



## TYPE CP2-P

99 sq m | 1066 sq ft

#01-12\* #01-69 #01-72\*



\* Denotes mirror image

Area includes a/c ledge, balcony and void area (high ceiling). The plans are subject to change as may be required or approved by the relevant authorities. Areas are approximate measurements only and are subject to final survey. Plans are not drawn to scale and do not form part of the contract.



Area includes a/c ledge, balcony and void area (high ceiling). The plans are subject to change as may be required or approved by the relevant authorities. Areas are approximate measurements only and are subject to final survey. Plans are not drawn to scale and do not form part of the contract.



TYPE D1 TYPE D1-R

#02-31 to #17-31 #18-31 #02-50 to #17-50\*

#18-50\*

Incl. of 20 sq m | 215 sq ft of void area (high ceiling) above living & dining



## TYPE D1-P

104 sq m | 1119 sq ft

#01-31 #01-50\*





Area includes a/c ledge, balcony and void area (high ceiling). The plans are subject to change as may be required or approved by the relevant authorities. Areas are approximate measurements only and are subject to final survey. Plans are not drawn to scale and do not form part of the contract.

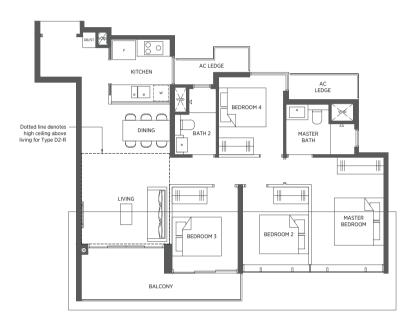
# 4-Bedroom

TYPE D2 TYPE D2-R

117 sq m | 1259 sq ft 104 sq m | 1119 sq ft

#02-09 to #17-09 #18-09

Incl. of 13 sq m | 140 sq ft of void area (high ceiling) above living

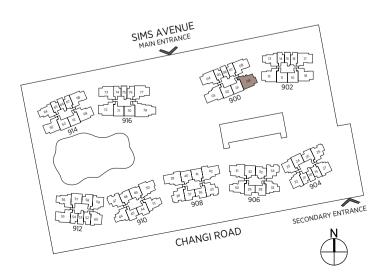


## TYPE D2-P

107 sq m | 1152 sq ft

#01-09





Area includes a/c ledge, balcony and void area (high ceiling). The plans are subject to change as may be required or approved by the relevant authorities. Areas are approximate measurements only and are subject to final survey. Plans are not drawn to scale and do not form part of the contract.

<sup>\*</sup> Denotes mirror image

# 4-Bedroom (Premium)

TYPE DP TYPE DP-R

#02-03 to #17-03 #18-03 #02-39 to #17-39\* #18-39\* #02-42 to #17-42 #18-42

> Incl. of 17 sq m | 183 sq ft of void area (high ceiling) above living & dining

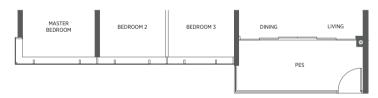


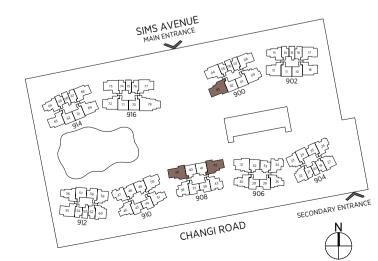
## TYPE DP-P

114 sq m | 1227 sq ft

#01-03

#01-39\* #01-42





\* Denotes mirror image

Area includes a/c ledge, balcony and void area (high ceiling). The plans are subject to change as may be required or approved by the relevant authorities. Areas are approximate measurements only and are subject to final survey. Plans are not drawn to scale and do not form part of the contract.

# 5-Bedroom

#### TYPE E TYPE E-R

#02-78 to #17-78 #18-78


Incl. of 19 sq m | 205 sq ft of void area (high ceiling) above living & dining

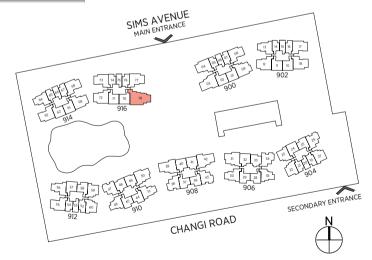


## TYPE E-P

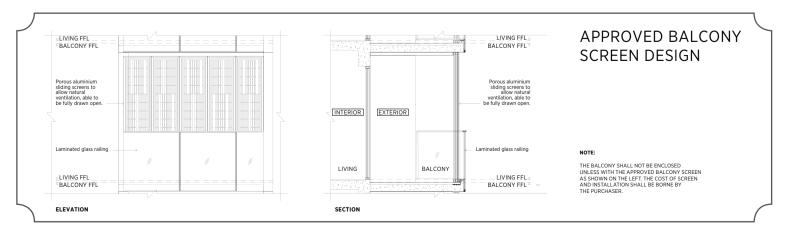
137 sq m | 1475 sq ft

#01-78





Area includes a/c ledge, balcony and void area (high ceiling). The plans are subject to change as may be required or approved by the relevant authorities. Areas are approximate measurements only and are subject to final survey. Plans are not drawn to scale and do not form part of the contract.



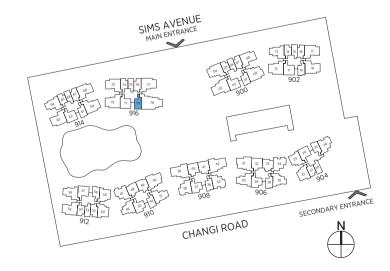
# 1-Bedroom + Study

## **TYPE AD4-P**

49 sq m | 527 sq ft

#01-70





Area includes a/c ledge, balcony and void area (high ceiling). The plans are subject to change as may be required or approved by the relevant authorities. Areas are approximate measurements only and are subject to final survey. Plans are not drawn to scale and do not form part of the contract.

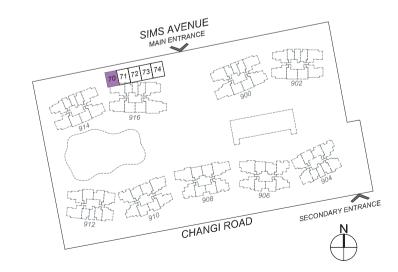
# Shop

## TYPE S1

61 sq m | 657 sq ft

#B1-70





Plans are subject to change/amendments as may be required and/or approved by the Developer and/or the relevant authorities and do not form part of any offer or contract. These are not drawn to scale and are for the purpose of visual presentation only.

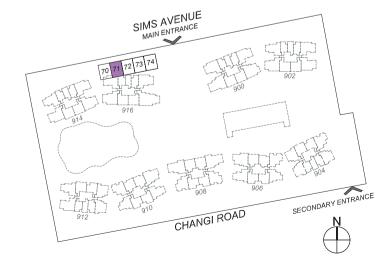
# Shop

TYPE S2

61 sq m | 657 sq ft

#B1-71





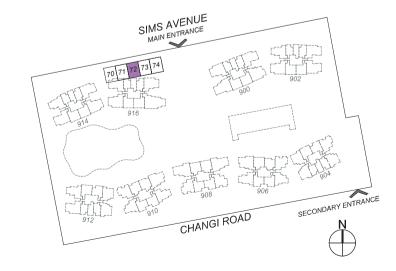
# Shop

TYPE S3

61 sq m | 657 sq ft

#B1-72





Plans are subject to change/amendments as may be required and/or approved by the Developer and/or the relevant authorities and do not form part of any offer or contract. These are not drawn to scale and are for the purpose of visual presentation only.

Plans are subject to change/amendments as may be required and/or approved by the Developer and/or the relevant authorities and do not form part of any offer or contract. These are not drawn to scale and are for the purpose of visual presentation only.

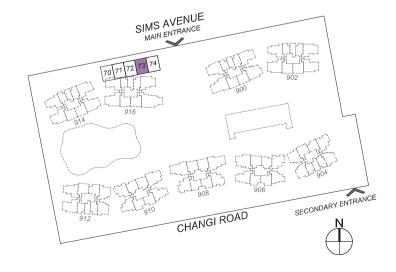
# Shop

TYPE \$4

61 sq m | 657 sq ft

#B1-73





# Plans are subject to change/amendments as may be required and/or approved by the Developer and/or the relevant authorities and do not form part of any offer or contract. These are not drawn to scale and are for the purpose of visual presentation only.

# Shop

TYPE S5

61 sq m | 657 sq ft

#B1-74

